MHC dCODE Dextramer® (10x)

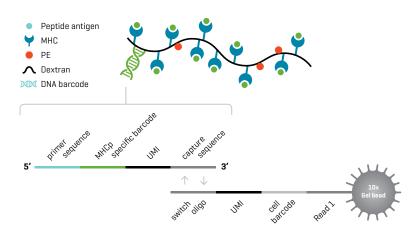


Perform Single-Cell Multi-Omics on Antigen-Specific T cells with MHC dCODE Dextramer®

MHC dCODE Dextramer® has a DNA oligonucleotide attached to the dextran backbone with a barcode signature sequence that defines the monomeric peptide-MHC complexes on the Dextramer®. This enables indexing of antigen-specific T cells and multiplexing for many TCR specificities.

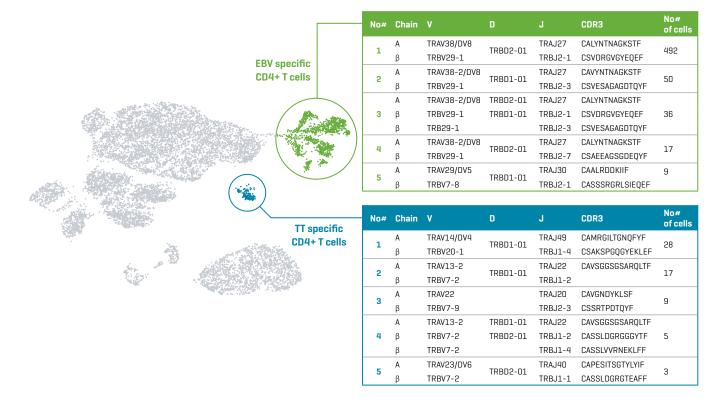
The barcode-containing DNA oligonucleotide of dCODE Dextramer® [10x] is designed to be compatible with the 10x Chromium system for collecting and processing of many thousands of single cells.

- Up to 1,000 unique barcodes available
- Broadest allele coverage [MHC I and II]
- Tried, tested and published technology



Identify Antigen-Specific TCR Clonotypes with MHC dCODE Dextramer®

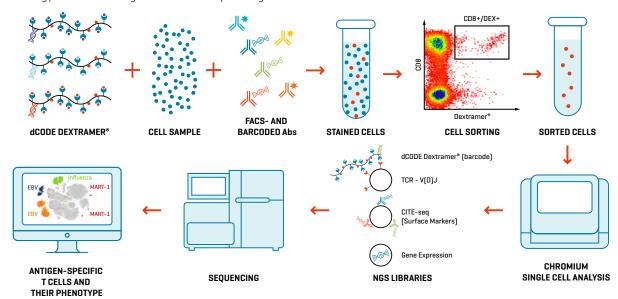
Couple information about gene expression, surface proteins, and V(D)J sequences with antigen specificity at the single-cell level.





Transform Your Research with MHC dCODE Dextramer® (10x)

Get the most out of your sample. Achieve comprehensive immunological profiling by combining dCODE Dextramer® technology with 10x's Single-Cell immune profiling solutions.



dCODE Dextramer® (10x) Products

- I MHC dCODE Dextramer® (10x): Ready-to-use gold standard for single-cell characterization of antigen-specific T cells
- dCODE Klickmer®: Create custom dCODE Dextramer® reagents loaded with biotinylated ligands of your choice (for B cell research and much more)
- U-Load dCODE Dextramer® (10x): Save time and money by making dCODE reagents in the lab with a simple one hour protocol charging U-Load dCODE Dextramer with biotinylated peptide-MHC complexes of your choice
- CD1d dCODE Dextramer® (10x): for single-cell characterization of NKT cells
- MR1 dCODE Dextramer®: for single-cell characterization of MAIT cells

dCODE Dextramer® Product Grades





Reagent panels [16, 32, 48, 64, 80, 96, nx96 specificities] designed for large screenings (i.e. epitope discovery and neo-antigen screening)

- Selected MHC I alleles available
- Peptide binding based on peptide-MHC affinity prediction, not verified by a quality control





Single reagents designed for the analysis of few antigen specificities (i.e., monitoring of a small number of antigen-specific populations or validation of large screening findings)

- All MHC I and MHC II alleles from Immudex's catalog are available. List of alleles on Immudex's website
- Peptide binding verified by a quality control

© Immudex ApS Denmark, 2023

For research use only. Not for use in diagnostic or therapeutic procedures. Immudex is the sole manufacturer and provider of dCODE Dextramer* [10x] reagents, and support related to these products is through Immudex.